# Really Helpful Stuff For ALL Ukulele Players

From the Twin Cities Ukulele Club - www.tcukeclub.com - TwinCitiesUkeClub@icloud.com

IMPORTANT - DO NOT be overwhelmed by this - BASICS FIRST - Then, DETAILS

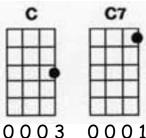
## What do the 4 digit numbers mean for ukulele chords?

This is just a simple form of notation for a ukulele chord without drawing a ukulele chord box and showing with a drawing where the fingers go.

It's really very simple and worth understanding as you won't always see the chord boxes when finding songs to play

Look at the first chord to the right in GCEA, which is the standard tuning for soprano, concert and tenor ukuleles. To play that chord, the chord box is showing you the string nearest your face on the far left, and the string nearest the floor on the far right. We have a black dot on the A string (the one nearest the floor) at the third fret position. This is the only note that is fretted, and the rest are played open. If you strum this you get a C. Now, without a chord box, how do we express that? Well, the notation in 4 digits is 0003. A zero means the string is played open, and of course the 3 means you hold that bottom string at the third fret.

Strings



CHORD SHAPE

**BASICS** 

The second chord is the C7 chord. We have a spot on the A string (the one nearest the floor) at the first fret position. This is the only note that is fretted, and the rest are played open. If you strum this you get a C7. It is described as 0001.

Here are G and G7.

Have a look at some others -

A7 = 0100Am = 2000A = 2100

B7 = 2322B = 4322Bm = 4222

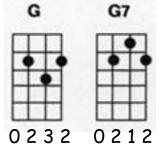
C = 0003C7 = 0001Cm = 0333

D = 2220D7 = 2020 (or 2223) Dm = 2210

Em = 0432E = 4441 E7 = 1202

F = 2010 F7 = 2310 (or 2313) Fm = 1013

G = 0232G7 = 0212Gm = 0231



If all 4 strings are held down. the chord is moveable

# Why Numbers Instead of Letters for Chords?

Understanding the concept of 1, 4, 5 is core to being a better musician. One reason professional musicians do not describe a chord progression using letters, like q, c, or d is because each ends with the "e" sound. If it is noisy, it is virtually impossible to

tell the difference between letters. Representing chords with numbers does away with the "e" sound-alike problem. The use of numbers for chords is called the Nashville Numbering System.

4 Digit Numbers from <a href="http://www.gotaukulele.com/2011/01/beginner-tips-what-do-4-digit-numbers.html">http://www.gotaukulele.com/2011/01/beginner-tips-what-do-4-digit-numbers.html</a> Really Helpful Stuff For ALL Ukulele Players.pages https://tinyurl.com/nashnumsys 5-2-18

Most important, no matter what key a song is played in, numbers tell musicians what chord to play. Most folk, country, bluegrass, and roots music songs use some combination of the 1, 4, 5 chords. If the key is C, the 1 is C, the 4 is F, and the 5 is G. Can't sing in C, but you can in G? Just switch the key to G. So, G becomes the 1, C becomes the 4, and D becomes the F. Whether the key is F, F, and or whatever, 1, 4, 5 clearly tells what chords to play. In most bluegrass F folk songs, you can play a F for F chord. For example: F for F for

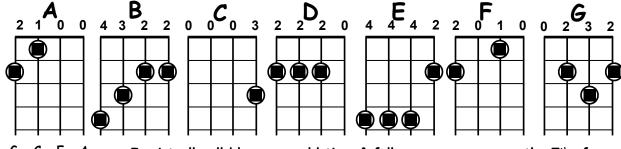
#### **CHORD NUMBER BASICS - For ALL Ukuleles**

1 = Key = Root	2	3	4	5	<b>5</b> <sup>7</sup>	6	7	8
С	D	Е	F	G	<b>G</b> <sup>7</sup>	Α	В	С
A			D	Ε	E <sup>7</sup>			
G			С	D	D <sup>7</sup>			
Ε			A	В	<b>B</b> <sup>7</sup>			
D			G	A	<b>A</b> <sup>7</sup>			
F			Bb*	С	<b>C</b> <sup>7</sup>			

# CHORD BASICS 4 Sop, Conc &

## <u>Ukulele Major Chords</u>

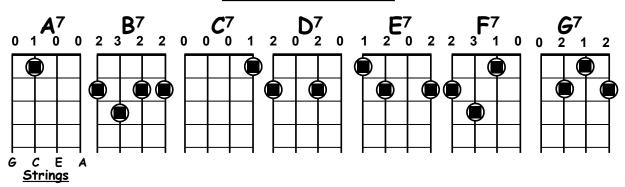
Ask 4



G C E A
Strings

In virtually all bluegrass, old time & folksongs, you can use the 7<sup>th</sup> of a chord when a chord is in the 5 position - G7 for G, D7 for D

### Ukulele 7th Chords



4 Digit Numbers from <a href="http://www.gotaukulele.com/2011/01/beginner-tips-what-do-4-digit-numbers.html">http://www.gotaukulele.com/2011/01/beginner-tips-what-do-4-digit-numbers.html</a>
Really Helpful Stuff For ALL Ukulele Players.pages https://tinyurl.com/nashnumsys 5-2-18 Page 2

<sup>\*</sup>For Bb, move the B chord 1 fret towards the nut  $\spadesuit$